## I. <u>Student Assessment</u>

Blank Student Portfolio Rubric

- 3- Meets/Exceeds
- 2- Progressing
- 1- Needs Improvement

## Poetry Portfolio Rubric

Student Name:	
---------------	--

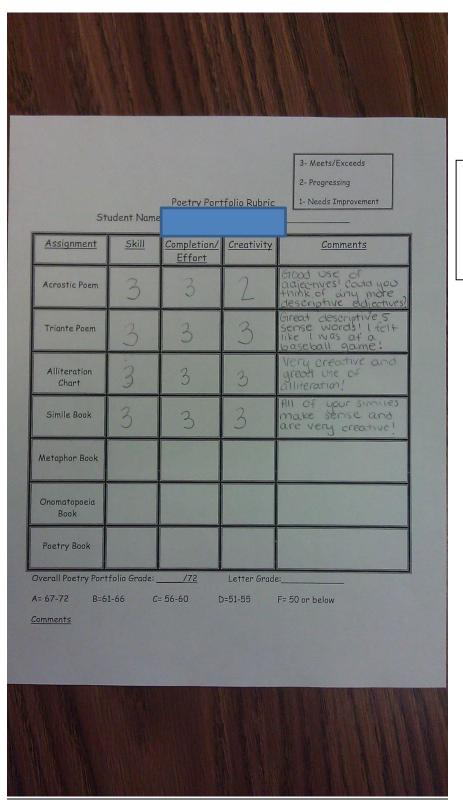
<u>Assignment</u>	<u>Skill</u>	Completion/ Effort	<u>Creativity</u>	<u>Comments</u>
Acrostic Poem				
Triante Poem				
Alliteration Chart				
Simile Book				
Metaphor Book				
Onomatopoeia Book				
Poetry Book				

_ 11 _		·— -		
O II D +	/ Portfolio Grade:	177	Letter Grade:	
I NIOPAH PARTIN.	' PURTTUIN (SPACE)	111	I OTTOR (arodo:	
CAVELLUIL LUELL V	' I OI I I OHO CH GUE.	/ / /	LETTEL CHUCE	

A= 67-72 B=61-66 C= 56-60 D=51-55 F= 50 or below

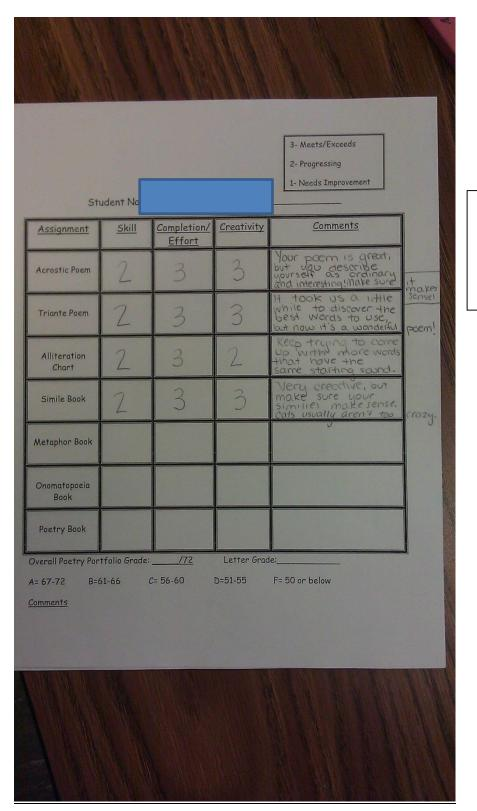
**Comments** 

## **Graded Student Poetry Portfolio Rubric**



#### Student 1: Andrew

Here is the summative portfolio rubric with the assessments from the 4 lessons described.




Student 2: Jackie

Here is the summative portfolio rubric with the assessments from the 4 lessons described.

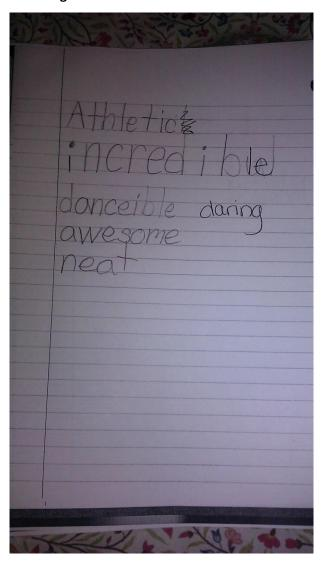
## II. Student Work Samples: Lesson 1- Acrostic Poems

#### **Student 1: Andrew**

## **Brain Storming**




**Rough Draft** 






Student 2: Jackie

**Brain Storming** 



Rough Draft






## III. <u>Student Work Samples: Lesson 2- Triante Poems</u>

#### Student 1: Andrew

## **Rough Draft**






#### Student 2: Jackie

## **Rough Draft**


# **Write a Triante Poem** A triante poem has five lines and is shaped like a triangle. Look at the example. Then write your own triante poem by filling in each blank line in the triangle below. (Skill: Writing) andx wing, play, climb, dance, slid topic 1 Shuger things you smell (two words) things you touch or taste (three words) bumps ciere things you see (four words) things you do or hear (five words)



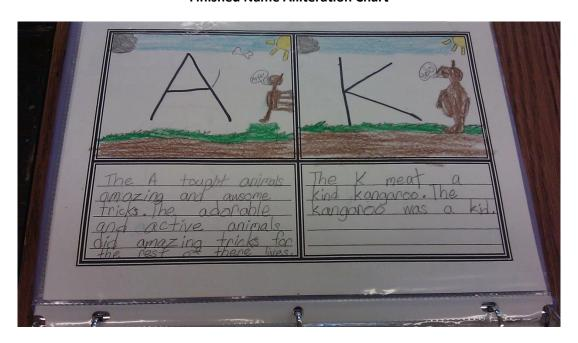
## IV. <u>Student Work Samples: Lesson 3- Alliteration Chart</u>

Student 1: Andrew


## **Brainstorming in Writer's Notebook**




**Finished Name Alliteration Chart** 



## **Brainstorming in Writer's Notebook**




**Finished Name Alliteration Chart** 



## V. <u>Student Work Samples: Lesson 4- Simile Book</u>

Student 1: Andrew- Finished Page in Simile Book



Student 2: Jackie- Finished Page in Simile Book

